

22-23 Climate Survey for Parents/Guardians

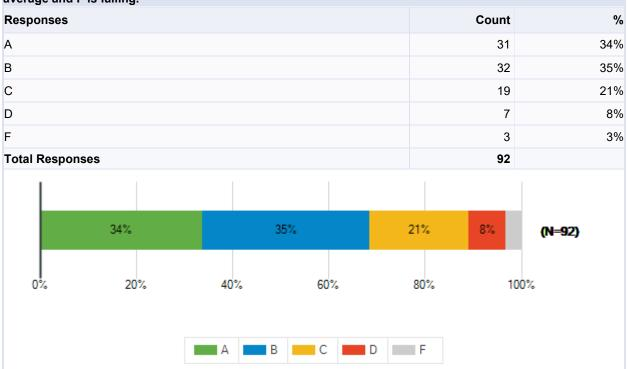
Survey Results

Wright Junior High

Lamar Consolidated ISD February 1 - 22, 2023



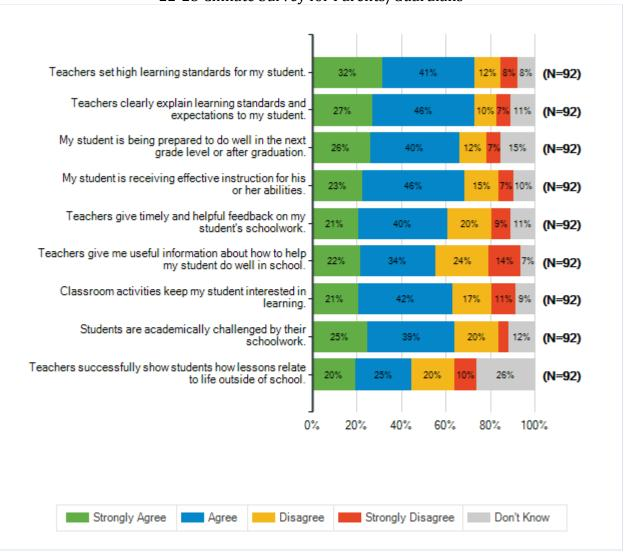
Students receive grades of A, B, C, D or F to report the quality of their work. What grade would you give the overall quality of the education at your student's school? On this scale, A represents outstanding, C is average and F is failing.



How strongly do you agree or disagree with each of the following statements?

Below are statements about the quality of education your student receives at this school. As you respond, please think about your experiences this school year.

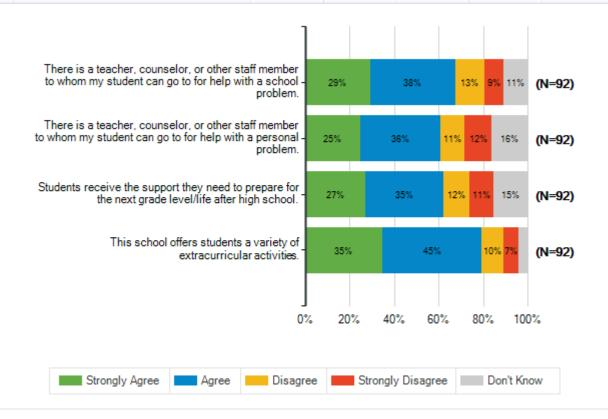
		Strongly Agree	Agree	Disagree	Strongly Disagree	Don't Know	Total Responses
	Tagebore set high learning	29	38	11	7	7	
(a)	Teachers set high learning standards for my student.	32%	41%	12%	8%	8%	92
	Teachers clearly explain	25	42	9	6	10	
(b)	learning standards and expectations to my student.	27%	46%	10%	7%	11%	92
	My student is being prepared	24	37	11	6	14	
(c)	to do well in the next grade level or after graduation.	26%	40%	12%	7%	15%	92
	My student is receiving	21	42	14	6	9	
(d)	effective instruction for his or her abilities.	23%	46%	15%	7%	10%	92
	Teachers give timely and	19	37	18	8	10	
(e)	helpful feedback on my student's schoolwork.	21%	40%	20%	9%	11%	92
	Teachers give me useful	20	31	22	13	6	
(f)	information about how to help my student do well in school.	22%	34%	24%	14%	7%	92
	Classes and addition to an arm	19	39	16	10	8	
(g)	Classroom activities keep my student interested in learning.	21%	42%	17%	11%	9%	92
	Students are academically	23	36	18	4	11	
(h)) challenged by their schoolwork.	25%	39%	20%	4%	12%	92
	Teachers successfully show	18	23	18	9	24	
(i)	students how lessons relate to life outside of school.	20%	25%	20%	10%	26%	92



How strongly do you agree or disagree with each of the following statements?

Below are statements about the support students receive at school. As you respond, please think about your experiences this school year.

		Strongly Agree	Agree	Disagree	Strongly Disagree	Don't Know	Total Responses
	There is a teacher, counselor, or other staff member to (a) whom my student can go to for help with a school problem.	27	35	12	8	10	
(a)		29%	38%	13%	9%	11%	92
	There is a teacher, counselor, or other staff member to (b) whom my student can go to for help with a personal problem.	23	33	10	11	15	
(b)		25%	36%	11%	12%	16%	92
	they need to prepare for the	25	32	11	10	14	
(c)	next grade level/life after high school.	27%	35%	12%	11%	15%	92
	This school offers students a	32	41	9	6	4	
(d)	variety of extracurricular activities.	35%	45%	10%	7%	4%	92



How strongly do you agree or disagree with each of the following statements? Below are statements about the support students receive at school. As you respond, please think about your experiences this school year. **Strongly** Strongly Total Agree Disagree **Don't Know** Disagree Responses **Agree** 22 10 7 34 19 My student receives support (a) that addresses his or her 92 24% 37% 21% 11% 8% individual needs. 7 23 38 13 11 (b) My student's teacher(s) is/are available when needed. 92 25% 41% 14% 8% 12% My student is able to 31 47 7 4 3 (c) complete all of his/her assignments in a timely 92 34% 3% 51% 8% 4% manner. My student receives support that addresses his or her 24% 37% 21% 8% (N=92)individual needs. My student's teacher(s) is/are available when needed. 25% 41% 12% (N=92)

34%

20%

40%

Strongly Disagree

0%

Disagree

51%

60%

80%

Don't Know

(N=92)

100%

My student is able to complete all of his/her

assignments in a timely manner.

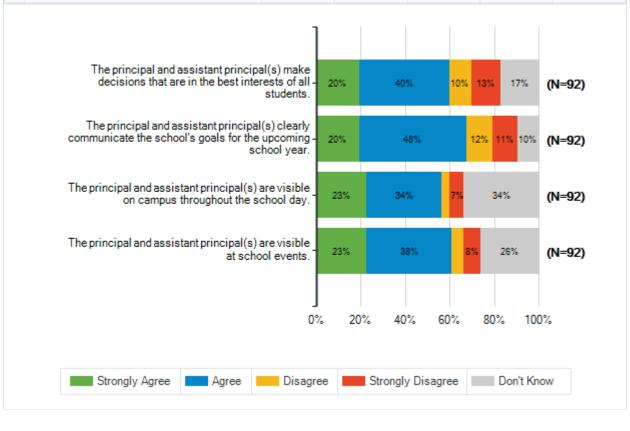
Agree

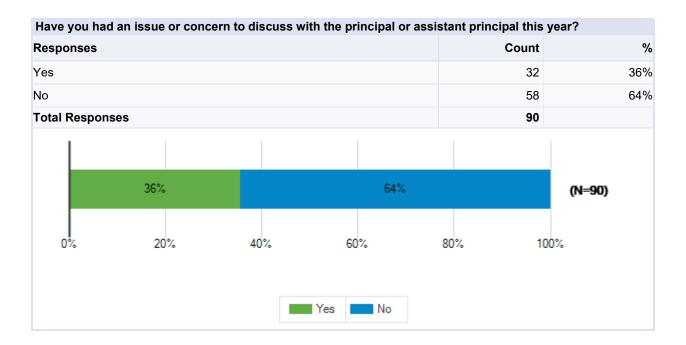
Strongly Agree

How strongly do you agree or disagree with each of the following statements?

Below are statements related to the principal and assistant principals. As you respond, please think about your experiences this school year.

		Strongly Agree	Agree	Disagree	Strongly Disagree	Don't Know	Total Responses
	nrincinal(s) make decisions	18	37	9	12	16	
(a)	that are in the best interests of all students.	20%	40%	10%	13%	17%	92
4.	The principal and assistant principal(s) clearly communicate the school's goals for the upcoming school year.	18	44	11	10	9	
(b)		20%	48%	12%	11%	10%	92
	The principal and assistant principal(s) are visible on	21	31	3	6	31	
(c)	campus throughout the school day.	23%	34%	3%	7%	34%	92
	The principal and assistant (d) principal(s) are visible at school events.	21	35	5	7	24	
(d)		23%	38%	5%	8%	26%	92



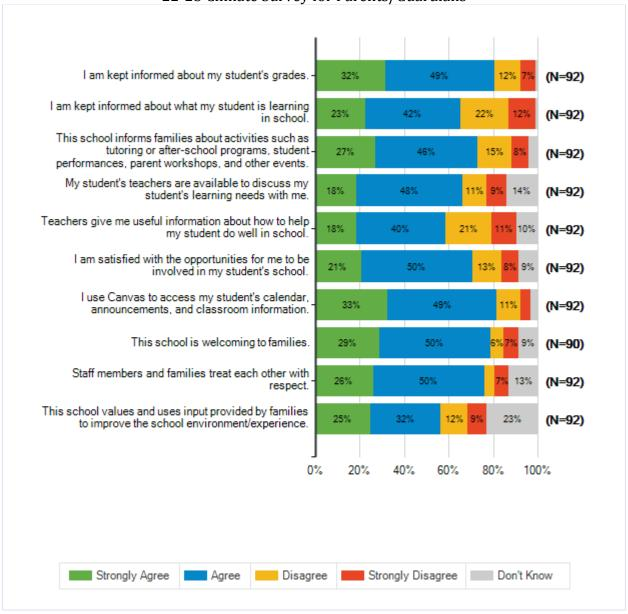


	nen you have had an issue o		aiscuss wit	h a school ad			
		Strongly Agree	Agree	Disagree	Strongly Disagree	Don't Know	Total Responses
	h	8	13	5	6	0	
a)	he or she was available to talk to you.	25%	41%	16%	19%	0%	32
	he or she was courteous	8	12	4	7	0	
b)	and listened to your concerns.	26%	39%	13%	23%	0%	31
	he or she responded to	8	9	6	7	1	
c)	your concerns in a professional manner.	26%	29%	19%	23%	3%	31
	h	5	8	7	10	2	
d)	he or she resolved your concerns.	16%	25%	22%	31%	6%	32
	he or she was court			25%	4178	10%	N-32)
	he orshe wa	as available t	o talk to you	25%	41%	16% 19% (N=32)
			concerns.	26%	39% 1	3% 23% (N=31)
	he or she respon		oncerns in a onal manner.	26%	29% 19%	23%	N=31)
	he or sh	e resolved yo	ur concerns	16% 25%	22%	31% 6% (N=32)
			- 1				
			ر 0%	s 20% 4	40% 60%	80% 100%	

How strongly do you agree or disagree with each of the following statements?

Below are statements about the relationship between you and your student's school. As you respond, please think about your experiences this school year.

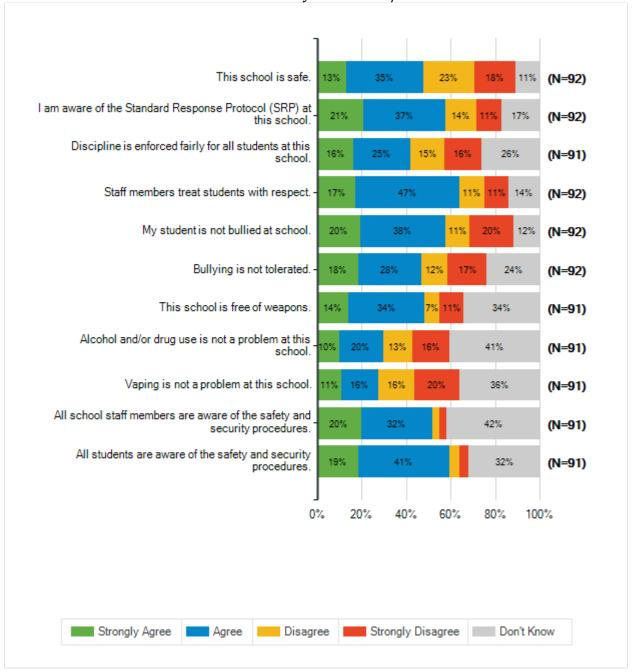
		Strongly Agree	Agree	Disagree	Strongly Disagree	Don't Know	Total Responses
	I am kept informed about my	29	45	11	6	1	
(a)	student's grades.	32%	49%	12%	7%	1%	92
	I am kept informed about	21	39	20	11	1	
(b)	hat my student is learning in chool.	23%	42%	22%	12%	1%	92
	This school informs families about activities such as tutoring or after-school	25	42	14	7	4	
(c)	programs, student performances, parent workshops, and other events.	27%	46%	15%	8%	4%	92
	My student's teachers are	17	44	10	8	13	
(d)	available to discuss my student's learning needs with me.	18%	48%	11%	9%	14%	92
	Teachers give me useful	17	37	19	10	9	
(e)	information about how to help my student do well in school.	18%	40%	21%	11%	10%	92
	I am satisfied with the	19	46	12	7	8	
(f)	opportunities for me to be involved in my student's school.	21%	50%	13%	8%	9%	92
	I use Canvas to access my student's calendar,	30	45	10	4	3	
(g)	announcements, and classroom information.	33%	49%	11%	4%	3%	92
	This school is welcoming to	26	45	5	6	8	
(h)	families.	29%	50%	6%	7%	9%	90
	Staff members and families	24	46	4	6	12	
(i)	treat each other with respect.	26%	50%	4%	7%	13%	92
	This school values and uses input provided by families to	23	29	11	8	21	
(j)	improve the school environment/experience.	25%	32%	12%	9%	23%	92



How strongly do you agree or disagree with each of the following statements?

Below are statements related to safety and behavior. As you respond, please think about your experiences this school year.

		Strongly Agree	Agree	Disagree	Strongly Disagree	Don't Know	Total Responses
		12	32	21	17	10	
(a)	This school is safe.	13%	35%	23%	18%	11%	92
	I am aware of the Standard	19	34	13	10	16	
(b)	Response Protocol (SRP) at this school.	21%	37%	14%	11%	17%	92
	Discipling is enforced fairly for	15	23	14	15	24	
(c)	Discipline is enforced fairly for all students at this school.	16%	25%	15%	16%	26%	91
	Staff members treat students	16	43	10	10	13	
(d)	with respect.	17%	47%	11%	11%	14%	92
	My student is not bullied at	18	35	10	18	11	
(e)	school.	20%	38%	11%	20%	12%	92
		17	26	11	16	22	
(f)	Bullying is not tolerated.	18%	28%	12%	17%	24%	92
	This school is free of	13	31	6	10	31	
(g)	weapons.	14%	34%	7%	11%	34%	91
	Alcohol and/or drug use is not	9	18	12	15	37	
(h)	a problem at this school.	10%	20%	13%	16%	41%	91
	Vaping is not a problem at	10	15	15	18	33	
(i)	this school.	11%	16%	16%	20%	36%	91
	All school staff members are	18	29	3	3	38	
(j)	aware of the safety and security procedures.	20%	32%	3%	3%	42%	91
	All students are aware of the	17	37	4	4	29	
(k)	safety and security procedures.	19%	41%	4%	4%	32%	91

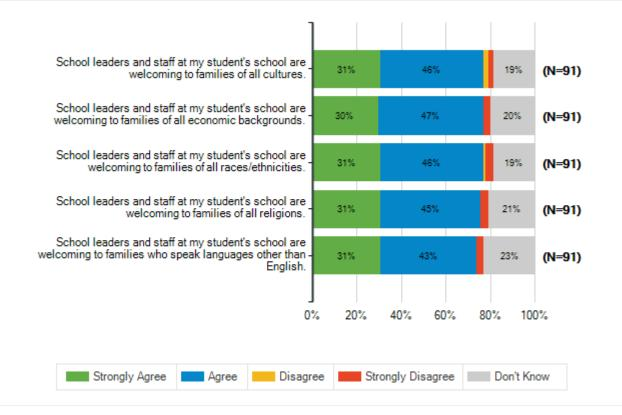


How strongly do you agree or disagree with each of the following statements? Below are statements related to how the school is managed. As you respond, please think about your experiences this school year. **Strongly** Strongly Total Agree Disagree **Don't Know** Disagree Responses **Agree** 32 50 3 6 (a) My student's school is clean. 92 35% 54% 1% 3% 7% 2 25 50 6 (b) My student has the resources needed for classes. 92 27% 54% 10% 7% 2% My student's school is well-39 48 0 3 2 maintained, with working air (c) conditioning and heat, 92 42% 52% 0% 2% 3% adequate lighting, and wellkept grounds. My student's school is clean. -35% (N=92)My student has the resources needed for classes. 27% 54% (N=92)My student's school is well-maintained, with working air conditioning and heat, adequate lighting, and-42% (N=92)well-kept grounds. 0% 20% 40% 60% 80% 100% Strongly Disagree Strongly Agree Agree Disagree Don't Know

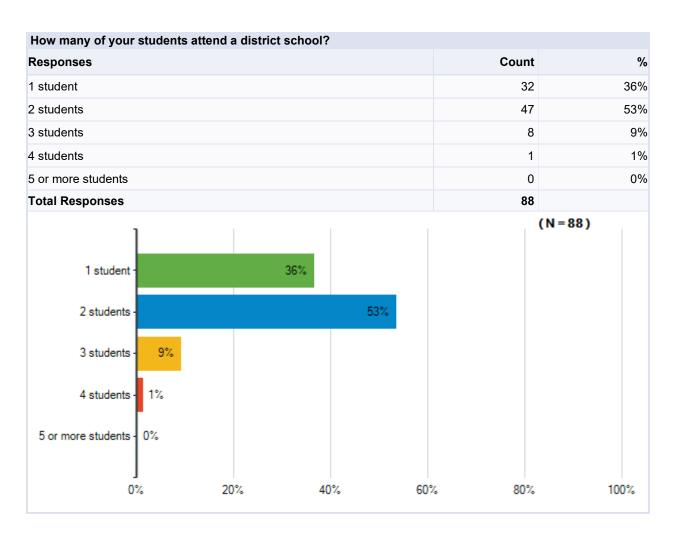
Culture and ClimateThinking about Wright Junior High , how strongly do you agree or disagree with each of the following statements?

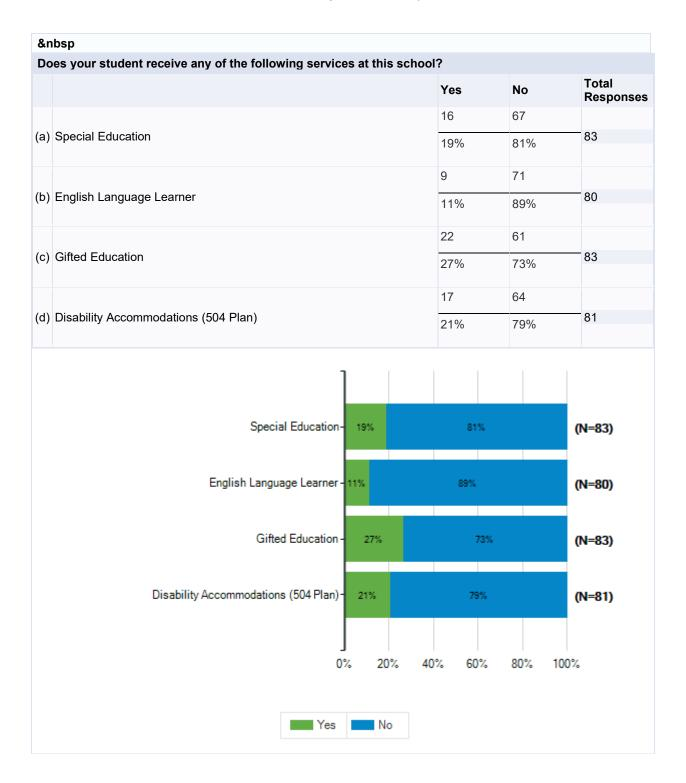
Culture and ClimateThinking about Wright Junior High , how strongly do you agree or disagree with each of the following statements?

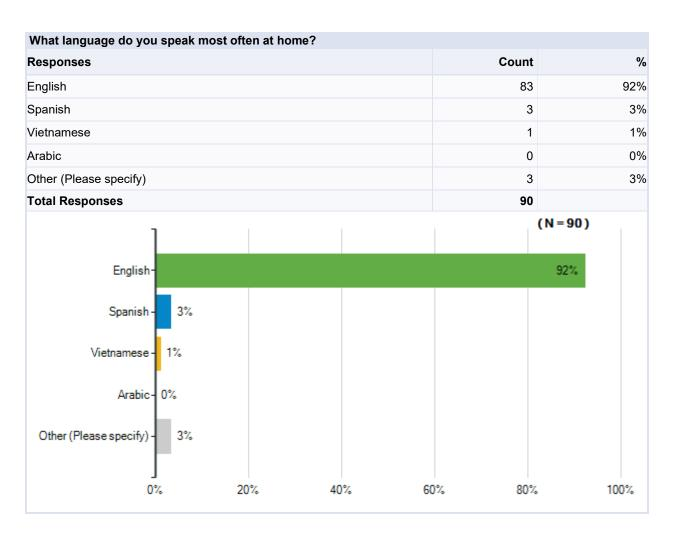
		Strongly Agree	Agree	Disagree	Strongly Disagree	Don't Know	Total Responses
	School leaders and staff at my student's school are	28	42	2	2	17	
(a)	welcoming to families of all cultures.	31%	46%	2%	2%	19%	91
	School leaders and staff at my student's school are	27	43	0	3	18	
(b)	welcoming to families of all economic backgrounds.	30%	47%	0%	3%	20%	91
	School leaders and staff at my student's school are	28	42	1	3	17	
(c)	welcoming to families of all races/ethnicities.	31%	46%	1%	3%	19%	91
	School leaders and staff at my student's school are	28	41	0	3	19	
(d)	welcoming to families of all religions.	31%	45%	0%	3%	21%	91
	School leaders and staff at my student's school are welcoming to families who speak languages other than English.	28	39	0	3	21	
(e)		31%	43%	0%	3%	23%	91



Responses			Count	%
Pre-Kindergarten			0	0%
Kindergarten			0	0%
Grade 1			0	0%
Grade 2			0	0%
Grade 3			0	0%
Grade 4			0	0%
Grade 5			0	0%
Grade 6			37	41%
Grade 7			31	34%
Grade 8			22	24%
Grade 9			0	0%
Grade 10			0	0%
Grade 11			0	0%
Grade 12			0	0%
Total Responses			90	
			(N =	901
Pre-Kindergarten - 0% Kindergarten - 0% Grade 1 - 0% Grade 2 - 0% Grade 3 - 0% Grade 4 - 0% Grade 5 - 0% Grade 6 - Grade 7 - Grade 8 - Grade 9 - 0% Grade 10 - 0%	24%	41% 34%		
Grade 11 - 0% Grade 12 - 0%				







Responses				Count	%
·					
Mail 				14	15%
Email				83	91%
Telephone				54	59%
Website				17	19%
Notices brought home by student				23	25%
In-person meetings				31	34%
Other (Please specify)				2	2%
Total Unique Responses				91	
Total Responses				224	
Mail - Email -	15%			91%	
Telephone -			59%		
Website -	19%				
Notices brought home by student-	25%				
In-person meetings	34	%			
Other (Please specify) - 2%					
0%	20%	40%	60%	80%	100%

Note: Multiple answers per participant possible. Percentages added may exceed 100 since a participant may select more than one answer for this question.

Responses				Co	unt	%
Email			89	99%		
District All-Call system (Skylert)					0	0%
District website					1	1%
Facebook					0	0%
Twitter					0	0%
Notice brought home by student					0	0%
From another parent					0	0%
From a District employee					0	0%
Local news media (TV, radio, newspaper, website)					0	0%
Other (Please specify)					0	0%
Total Responses					90	
	1		1	1	(N = 9	90)
Email						99%
District All-Call system (Skylert):	0%					
District website-	1%					
Facebook:	0%					
Twitter-	0%					
Notice brought home by student-	0%					
From another parent	0%					
From a District employee-	0%					
Local news media (TV, radio, newspaper, website)	0%					
	I					
Other (Please specify)	0%					